
COFFEE BOARD: BENGALURU

Daily Coffee Market Report Friday July 30, 2021

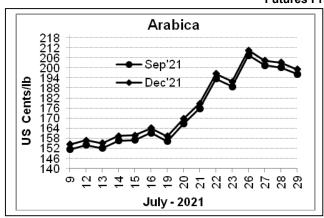
		Futures	Prices 29.07.2021						
ICE (New York)- Arabica	Price	LI	LIFFE(London) – Robusta Price					
Month	US cents / lb	Rs/Kg	Month	US \$ / tonne and cents / lb in brackets		Month		Rs/ K g	
Sep – 2021	196.50	321.96	Sep – 2021	1885	(85.50)	140.09			
Dec - 2021	199.30	326.55	Nov – 2021	1900	(86.18)	141.21			
Mar – 2022	201.40	329.99	Jan – 2022	1885	(85.50)	140.09			

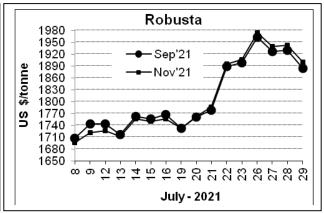
ICO Group Indicator price on 28.07.2021 and previous price in brackets

Other Mil	d Arabica	Robusta			
US Cents/lb	Rs/Kg	US Cents/lb	Rs/ K g		
235.77 (237.08)	386.98 (389.23)	98.04 (97.65)	160.92 (160.32)		



Futures Price Trend





Market Analysis

ICE Coffee prices on Thursday closed sharply lower on speculation that an expected frost set to descend on Brazil will be less intense than originally feared, which diminishes the chances of further damage to Brazil's coffee crops. ICE Sep Arabica coffee closed down 3.95 cents/lb or 1.97% at 196.50 cents/lb. Sep Robusta coffee closed down \$45 or 2.33 % at \$1,885 a tonne.

Differentiale	Ar. Plant. A Ar.Chy.AB		Rob.Pmt.AB	Rob.Chy.AB	
Differentials:	NY +25 to +30	NY -25 to -30	LIFFE +350 to +400	LIFFE +175 to +200	

ICTA Auction Prices Rs/Kg as on 29.07.2021

Grade	MNEB	AA	PB	Α	AB	В	С	BBB
New Season 2020-2021								
Arabica Plantation								
Arabica Cherry			213.00					
	RKR	Α	PB	AA	AB	В	С	BBB
Robusta Parchment	163.00		152.00	166.00	160.00		145.00	135.06
Robusta Cherry			143.00	155.50	145.00		143.00	134.06

Raw Coffee Price (Karnataka) as on 24.07.2021 in Rs/50 Kg (New Crop)

Ar.Pmt	Ar.Chy	Rob.Pmt	Rob.Chy	
12300 - 12700	4700 - 5000	5400 - 6000	3350 - 3450	

	Export update: From 1st January 2021 to 29th July 2021 (in metric tonnes)								
	INDIAN COFFEE	Ar.Pmt	Ar.Chy	Rob.Pmt	Rob.Chy	Roasted seeds	R&G	Instant	Total
1	Provisional exports (Indian coffee)	29784	8338	17192	95887	34	145	14148	165528
2	Provisional exports corresponding period last year	24372	8594	20081	91157	27	128	7328	151688
3	Provisional re-exports	0	1	0	0	0	1	73050	73053
4	Provisional re-exports corresponding period last year	5	0	0	0	0	0	48885	48890
5	Total provisional exports (1+3)	29784	8340	17192	95887	34	146	87198	238581
6	Total provisional exports corresponding period last year (2+4)	24377	8594	20081	91157	27	128	56212	200578

Disclaimer: The Board neither guarantees the accuracy of the information nor accept any liability whatsoever for any direct or consequential loss arising from the use of this report