COFFEE BOARD: BENGALURU

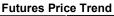
Daily Coffee Market Report Friday, July 21, 2017

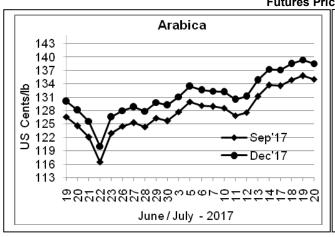
Futures Prices 20.07.2017									
ICE (Ne	w York)- Arabica- US (cents / lb	LIFFE(London) – Robusta -US \$ / tonne and cents / lb in brackets (10 MT contract)						
Month Price		Prev. Price	Month	Price	Prev. Price				
Sep – 2017	135.00	135.80	July – 2017	2129 (96.57)	2125 (96.39)				
Dec – 2017	017 138.55 139.35		Sep – 2017	2113 (95.84)	2110 (95.71)				
Mar – 2018	Mar – 2018 142.00 142.80		Nov – 2017	2096 (95.07)	2094 (94.98)				

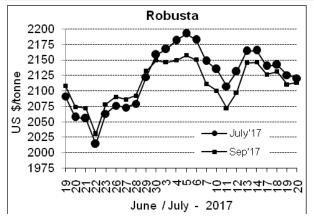
ICO Group Indicator price on 19.07.2017 and previous price in brackets

Other Mil	d Arabica	Robusta				
US Cents/lb	US C	ents/lb	Rs/kg			
153.37 (152.41) 217.85 (216.12)		104.54	(105.02)	148.49 (148.92)		

Exchange Rate Rs/ US \$						
64.43						







Market Analysis

ICE September arabica coffee futures settled down 0.8 cent, or 0.6 percent, at \$1.35 per lb. September robusta coffee futures settled up \$3, or 0.1 percent, at \$2,113 per tonne. Steady rains in the Central Highlands, Vietnam's main coffee growing region, are providing enough water for the upcoming crop, with harvest season expected to start in late November or early December, according to the traders.

	Ar. Plant. A	Ar.Chy.AB	Rob.Pmt.AB	Rob.Chy.AB	
Differentials:	NY +15 to +18	NY -9 to -13	LIFFE +450 to +475	LIFFE +25 to +50	

ICTA Auction Prices Rs/Kg as on 22.06.2017

Grade	MNEB	AA	PB	Α	AB	В	С	BBB
Arabica Plantation								
Arabica Cherry		208.00		206.00	156.00		134.00	115.00
	RKR	Α	PB	AA	AB	В	С	BBB
Robusta Parchment	161.00		153.00				140.00	
Robusta Cherry								

Raw Coffee Price (Karnataka) as on 20.07.2017 in Rs/50 kg

Ar.Pmt	Ar.Chy	Rob.Pmt	Rob.Chy	
7750 - 7850	4075 - 4500	6250 - 6325	3300 - 3475	

Е	Export update: From 1st January 2017 to 20th July 2017 (in metric tonnes)									
	INDIAN COFFEE	Ar.Pmt	Ar.Chy	Rob.Pmt	Rob.Chy	Roasted seeds	R&G	Instant	Total	
1	Provisional exports (Indian coffee)	24890	8576	19536	108351	22	161	28629	190163	
2	Provisional exports corresponding period last year	30895	8185	18206	106778	25	126	13958	178172	
3	Provisional re-exports	0	14	40	0	0	0	30449	30502	
4	Provisional re-exports corresponding period last year	0	0	0	0	0	62	44418	44480	
5	Total provisional exports (1+3)	24890	8589	19576	108351	22	161	59078	220666	
6	Total provisional exports corresponding period last year (2+4)	30895	8185	18206	106778	25	188	58377	222653	

Disclaimer: The Board neither guarantees the accuracy of the information nor accept any liability whatsoever for any direct or consequential loss arising from the use of this report