


# **COFFEE BOARD: BENGALURU**

## Daily Coffee Market Report Monday January 24, 2022

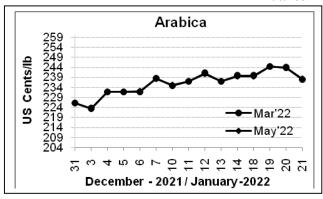
Buny Conco market Report monday Canaday 21, 2022										
Futures Prices 21.01.2022										
ICE (	New York)- Arabica F	Price	LII	LIFFE(London) – Robusta Price						
Month US cents / lb Rs/Kg		Rs/Kg	Month	US \$ / tonne and cents / lb in brackets	Rs/Kg					
Mar – 2022	237.90	390.32	Jan - 2022	2335 (105.91)	173.77					
May - 2022	238.10	390.65	Mar - 2022	2213 (100.38)	164.69					
July – 2022	237.20	389.17	May - 2022	2179 (98.84)	162.16					

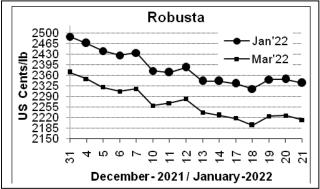
ICO Group Indicator price on 20.01.2022 and previous price in brackets

Other Mil	d Arabica	Robusta				
US Cents/lb	Rs/Kg	US	Cents/lb	Rs/Kg		
278.40 (278.94) 456.76 (458.27)		108	.05 (107.83)	177.28 (177.15)		









#### **Market Analysis**

ICE Coffee prices on Friday posted moderate losses, signs of increased farmer selling in Brazil boosted coffee supplies and weighed on prices. ICE March Arabica coffee closed down 5.75 cents/lb or 2.36% at 237.90 cents/lb. Mar Robusta coffee closed down \$14 or 0.63% at \$2,213 a tonne.

D:# # 1	Ar. Plant. A	Ar.Chy.AB	Rob.Pmt.AB	Rob.Chy.AB	
Differentials:	NY +8 to +10	NY -50 to -55	LIFFE +150 to +200	LIFFE -50 to -75	

#### ICTA Auction Prices Rs/Kg as on 20.01.2022

The state of the s									
Grade	MNEB	AA	PB	Α	AB	В	С	BBB	AAA
New Season 2021-202									
Arabica Plantation	402.00	404.50	386.16	397.00		390.00	374.00		
Arabica Cherry									
	RKR	Α	PB	AA	AB	В	С	BBB	AAA
Robusta Parchment									
Robusta Cherry									

### Raw Coffee Price (Karnataka) as on 22.01.2022 in Rs/50 Kg (New Crop)

Ar.Pmt	Ar.Chy	Rob.Pmt	Rob.Chy		
15750 - 15950	7000 - 7150	7000 - 7100	3800 - 3950		

	Export update: From 1st January 2021 to 31st December 2021 (in metric tonnes)								
	INDIAN COFFEE	Ar.Pmt	Ar.Chy	Rob.Pmt	Rob.Chy	Roasted seeds	R&G	Instant	Total
1	Provisional exports (Indian coffee)	37929	12524	29375	194558	91	276	29901	304655
2	Provisional exports corresponding period last year	30476	11798	28572	135883	62	253	16878	223921
3	Provisional re-exports	0	3	0	0	0	3	93185	93191
4	Provisional re-exports corresponding period last year	5	0	0	0	0	2	82459	82467
5	Total provisional exports (1+3)	37929	12526	29375	194558	91	279	123087	397846
6	Total provisional exports corresponding period last year (2+4)	30481	11798	28572	135883	62	255	99337	306388

Disclaimer: The Board neither guarantees the accuracy of the information nor accept any liability whatsoever for any direct or consequential loss arising from the use of this report