COFFEE BOARD: BENGALURU

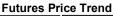
Daily Coffee Market Report Tuesday, August 01, 2017

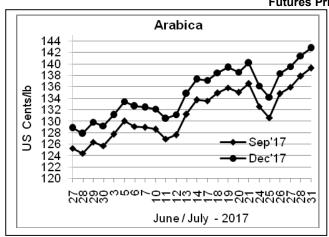
Buily conto municitation in addaug, raguet on, 2011									
Futures Prices 31.07.2017									
ICE (New	/ York)- Arabica- US	cents / lb	LIFFE(London) – Robusta -US \$ / tonne and cents / lb in brackets (10 MT contract)						
Month	Price	Prev. Price	Month	Price	Prev. Price				
Sep – 2017	7 139.25 137.85		July – 2017	2141 (97.11)	2141 (97.11)				
Dec – 2017 142.75 14		141.40	Sep – 2017	2123 (96.30)	2129 (96.57)				
Mar – 2018	146.30	144.95	Nov – 2017	2114 (95.89)	2117 (96.03)				

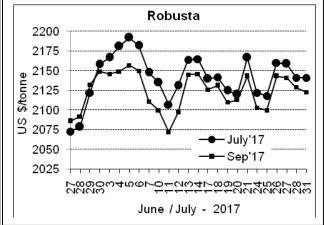
ICO Group Indicator price on 28.07.2017 and previous price in brackets

Other Mil	d Arabica	Robusta				
US Cents/lb Rs/kg		US Cents/lb	Rs/kg			
155.41 (153.77)	219.55 (217.47)	105.09 (105.66)	148.46 (149.43)			

Exchange Rate Rs/ US \$					
64.08					







Market Analysis

ICE September arabica coffee futures extended last week's gains, settling up 1.4 cent, or 1 percent, at \$1.3925 per lb, its highest for the spot contract since April 20. September robusta coffee futures settled down \$6, or 0.3 percent, at \$2,123 per tonne.

	Ar. Plant. A	Ar.Chy.AB	Rob.Pmt.AB	Rob.Chy.AB	
Differentials:	NY +18 to +20	NY -15 to -17	LIFFE +475 to +500	LIFFE +40 to +50	

ICTA Auction Prices Rs/Kg as on 22.06.2017

Grade	MNEB	AA	PB	Α	AB	В	С	BBB
Arabica Plantation								
Arabica Cherry		208.00		206.00	156.00		134.00	115.00
	RKR	Α	PB	AA	AB	В	С	BBB
Robusta Parchment	161.00		153.00				140.00	
Robusta Cherry								

Raw Coffee Price (Karnataka) as on 31.07.2017 in Rs/50 kg

Ar.Pmt	Ar.Chy	Rob.Pmt	Rob.Chy		
7800 - 7950	4100 - 4350	6350 - 6450	3200 - 3500		

Е	Export update: From 1st January 2017 to 31st July 2017 (in metric tonnes)									
	INDIAN COFFEE	Ar.Pmt	Ar.Chy	Rob.Pmt	Rob.Chy	Roasted seeds	R&G	Instant	Total	
1	Provisional exports (Indian coffee)	25824	8833	21000	114024	22	167	31396	201265	
2	Provisional exports corresponding period last year	31855	8407	19003	111273	25	130	14409	185101	
3	Provisional re-exports	0	14	40	0	0	0	31956	32010	
4	Provisional re-exports corresponding period last year	0	0	0	0	0	91	45686	45776	
5	Total provisional exports (1+3)	25824	8846	21040	114024	22	167	63352	233275	
6	Total provisional exports corresponding period last year (2+4)	31855	8407	19003	111273	25	220	60095	230877	

Disclaimer: The Board neither guarantees the accuracy of the information nor accept any liability whatsoever for any direct or consequential loss arising from the use of this report