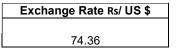


COFFEE BOARD: BENGALURU Daily Coffee Market Report Monday November 15, 2021

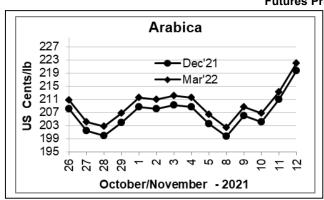
Bully Collect Market Report Moraldy November 10, 2021										
Futures Prices 12.11.2021										
ICE (I	New York)- Arabica F	Price	LIFFE(London) – Robusta Price							
Month	nth US cents / Ib Rs/Kg		Month	US \$ / tonne cents / lb in br	Rs/Kg					
Dec – 2021	219.70	360.17	Nov – 2021	2315	(105.01)	172.14				
Mar – 2022	221.95	363.85	Jan – 2022	2277	(103.28)	169.32				
May - 2022	222 45	364 67	Mar – 2022	2222	(100 79)	165 23				

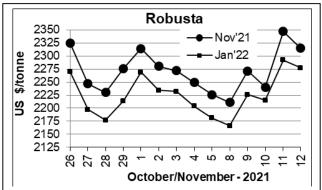
ICO Group Indicator price on 11.11.2021 and previous price in brackets

Other Mile	d Arabica	Robusta			
US Cents/lb	Rs/ K g	US Cents/lb	Rs/ K g		
248.30 (241.81)	407.05 (396.57)	112.36 (109.12)	184.20 (178.96)		



Futures Price Trend





Market Analysis

ICE Coffee prices on Friday settled mixed with arabica soaring to a 7-year high on global supply concerns. Jan robusta coffee fell back from a contract high Friday and closed lower on pre-weekend profit-taking. ICE Dec Arabica coffee closed up 8.80 cents/lb or 4.17% at 219.70 cents/lb. Jan Robusta coffee closed down \$15 or 0.65% at \$2,315 a tonne.

Differentials	Ar. Plant. A	Ar.Chy.AB	Rob.Pmt.AB	Rob.Chy.AB					
Differentials:	NY +12 to +15	NY -25 to -30	LIFFE +175 to +200	LIFFE -75 to -125					
ICTA Auction Prices Rs/Kg as on 11.11.2021									

Grade	MNEB	AA	PB	Α	AB	В	С	BBB	AAA	
New Season 2020-2021										
Arabica Plantation		344.00	331.50	343.00		329.50	296.00	166.00	345.00	
Arabica Cherry		285.00	195.00	278.00						
	RKR	Α	PB	AA	AB	В	С	BBB	AAA	
Robusta Parchment										
Robusta Cherry			143.50	156.50	146.00		140.00	135.00		

Raw Coffee Price (Karnataka) as on 10.11.2021 in Rs/50 Kg (New Crop)

Ar.Pmt		Ar.Chy	Rob.Pmt	Rob.Chy	
	12700 - 13000	5400 - 5600	5850 - 6100	3400 - 3500	

	Export update: From 1st January 2021 to 12th November 2021 (in metric tonnes)								
	INDIAN COFFEE	Ar.Pmt	Ar.Chy	Rob.Pmt	Rob.Chy	Roasted seeds	R&G	Instant	Total
1	Provisional exports (Indian coffee)	36375	10609	25426	160166	73	219	25821	258688
2	Provisional exports corresponding period last year	28860	10401	27045	126617	55	219	12347	205544
3	Provisional re-exports	0	3	0	0	0	2	77391	77396
4	Provisional re-exports corresponding period last year	5	0	0	0	0	2	73638	73645
5	Total provisional exports (1+3)	36375	10611	25426	160166	73	221	103212	336084
6	Total provisional exports corresponding period last year (2+4)	28865	10401	27045	126617	55	220	85985	279189

Disclaimer: The Board neither guarantees the accuracy of the information nor accept any liability whatsoever for any direct or consequential loss arising from the use of this report