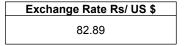
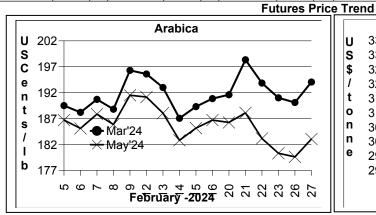
COFFEE BOARD: BENGALURU Daily Coffee Market Report Wednesday February 28, 2024

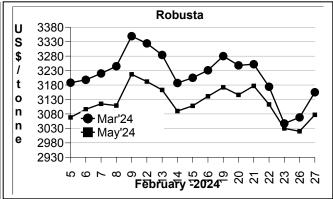
Futures Prices 27.02.2024									
ICE (New York)- Arabica	LI	LIFFE(London) – Robusta Price						
Month US cents / lb		Rs/Kg	Month	US \$ / tonne and cents / Ib in brackets		Rs/Kg			
Mar – 2024	194.05	354.61	Mar – 2024	3155	(143.11)	261.52			
May – 2024	183.05	334.51	May - 2024	3077	(139.57)	255.05			
July - 2024	181.65	331.95	July – 2024	3014	(136.71)	249.83			

ICO Group Indicator price on 26.02.2024 and previous price in brackets

Other Mile	d Arabica	Robusta				
US Cents/lb Rs/Kg		US Cents/lb	Rs/Kg			
202.11 (202.46)	369.34 (369.98)	149.08 (149.40)	272.43 (273.01)			







Market Analysis

ICE Coffee prices on Tuesday recovered from 5-week lows and closed moderately higher. Short covering emerged in coffee futures Tuesday after updated weather forecasts called for limited rain in Brazil's coffee-growing regions over the next ten days. ICE May arabica coffee closed up 3.45 or 1.92% at 183.05 cents/lb and ICE May Robusta coffee closed up \$57 or 1.89% at \$3077/ton.

Differentials:	Ar. Plant. A	Ar.Chy.AB	Rob.Pmt.AB	Rob.Chy.AB	
Differentials:	NY +10 to +12	NY -20 to - 25	LIFFE +700 to + 750	LIFFE +350 to +400	

ICTA Auction Prices Rs/Kg as on 22.02.2024

Grade (2023-24)	MNEB	AA	PB	Α	AB	В	С	BBB	AAA
Arabica Plantation	425.00	417.10	363.66	387.60		380.00	346.00	257.00	
Arabica Cherry									
	DIAD		20		4.5		_	222	
	RKR	Α	PB	AA	AB	В	С	BBB	AAA
Robusta Parchment									
Robusta Cherry									

Raw Coffee Price (Karnataka) as on 27.02.2024 in Rs/50 Kg

Ar.Pmt	Ar.Chy	Rob.Pmt	Rob.Chy		
13800 - 14000	7800 - 7950	12900 - 13100	7150 - 7450		

	Export update: From 1st January 2024 to 27th February 2024 (in metric tonnes)								
	INDIAN COFFEE	Ar.Pmt	Ar.Chy	Rob.Pmt	Rob.Chy	Roasted seeds	R&G	Instant	Total
1	Provisional exports (Indian coffee)	5778	1592	3095	31328	11	67	11917	53789
2	Provisional exports corresponding period last year	7643	1238	2567	28267	9	79	7824	47627
3	Provisional re-exports	0	0	0	0	0	0	13442	13442
4	Provisional re-exports corresponding period last year	0	0	0	0	0	0	14225	14225
5	Total provisional exports (1+3)	5778	1592	3095	31328	11	67	25359	67231
6	Total provisional exports corresponding period last year (2+4)	7643	1238	2567	28267	9	79	22049	61852

Disclaimer: The Board neither guarantees the accuracy of the information nor accept any liability whatsoever for any direct or consequential loss arising from the use of this report.