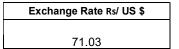
COFFEE BOARD: BENGALURU

Daily Coffee Market Report, Tuesday, October 15, 2019

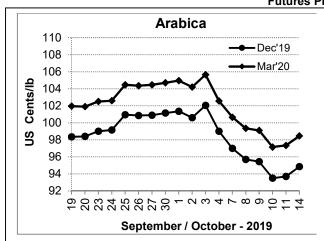
Futures Prices 14.10.2019									
ICE	(New York)- Arabica	Price		LIFFE(London) – Robusta Price					
Month US cents / Ib		Rs/kg	Month	US \$ / tonne and cents / lb in brackets (10 MT contract)	Rs/kg				
Dec – 2019	94.85	148.53	Nov – 2019	1251 (56.74)	88.86				
Mar – 2020	98.45	154.17	Jan – 2020	1276 (57.88)	90.63				
May – 2020	100.75	157.77	Mar – 2020	1298 (58.88)	92.20				

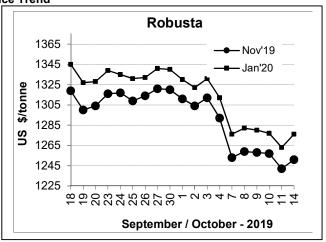
ICO Group Indicator price on 11.10.2019 and previous price in brackets

Other Mil	d Arabica	Robusta				
US Cents/lb	Rs/kg	US C	ents/lb	Rs/kg		
123.14 (122.96)	192.83 (192.55)	68.09	(68.87)	106.62 (107.85)		









Market Analysis

ICE December arabica coffee settled up 1.15 cent, or 1.2%, at 94.85 cents per lb, regaining some ground after the market's slide to a contract low of 92.20 cents on Friday. November robusta coffee settled up \$9, or 0.7%, at \$1,251 per tonne.

Differentials:	Ar. Plant. A	Ar.Chy.AB	Rob.Pmt.AB	Rob.Chy.AB
Differentials.	NY +35 to +40	NY -12 to -15	LIFFE +900 to +1000	LIFFE +550 to +575

ICTA Auction Prices Rs/Kg as on 03.10.2019

The state of the s								
Grade	MNEB	AA	PB	Α	AB	В	С	BBB
Arabica Plantation		249.00	164.00	237.00		169.00		
Arabica Cherry			122.00		141.00		115.00	
	RKR	Α	PB	AA	AB	В	С	BBB
Robusta Parchment					188.00			
Robusta Cherry				158.00	144.00		135.00	122.00

Raw Coffee Price (Karnataka) as on 14.10.2019 in Rs/50 kg (New Crop)

Ar.Pmt Ar		Ar.Chy	Rob.Pmt	Rob.Chy
	7700 - 7750	3600 - 3700	6750 - 6800	3300 - 3350

Е	Export update: From 1st January 2019 to 14th October 2019 (in metric tonnes)									
	INDIAN COFFEE	Ar.Pmt	Ar.Chy	Rob.Pmt	Rob.Chy	Roasted seeds	R&G	Instant	Total	
1	Provisional exports (Indian coffee)	33667	8816	31378	133635	66	143	17848	225554	
2	Provisional exports corresponding period last year	36101	10844	23470	132710	56	198	22761	226141	
3	Provisional re-exports	7	0	0	0	0	1	72001	72009	
4	Provisional re-exports corresponding period last year	0	0	0	0	0	0	70207	70207	
5	Total provisional exports (1+3)	33674	8816	31378	133635	66	144	89850	297563	
6	Total provisional exports corresponding period last year (2+4)	36101	10844	23470	132710	56	199	92968	296348	

Disclaimer: The Board neither guarantees the accuracy of the information nor accept any liability whatsoever for any direct or consequential loss arising from the use of this report