
## **COFFEE BOARD: BENGALURU**

Daily Coffee Market Report Monday July 05, 2021

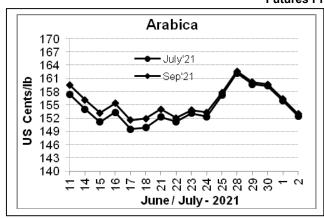
Futures Prices 02.07.2021								
ICE (	New York)- Arabica	Price	LIFFE(London) – Robusta Price					
Month	US cents / lb	Rs/Kg	Month	US \$ / tonne and cents / lb in brackets		Rs/Kg		
July – 2021	152.55	250.25	July – 2021	1725	(78.24)	128.36		
Sep – 2021	153.05	251.07	Sep – 2021	1707	(77.43)	127.02		
Dec – 2021	155.95	255.83	Nov – 2021	1699	(77.07)	126.42		

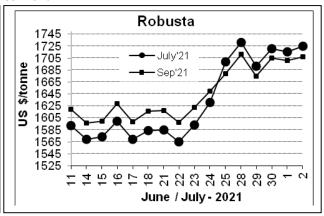
ICO Group Indicator price on 01.07.2021 and previous price in brackets

Other Mil	d Arabica	Robusta			
US Cents/lb	Rs/ <b>K</b> g	US Cents/lb	Rs/ <b>K</b> g		
191.66 (197.64)	314.41 (325.35)	87.42 (87.91)	143.41 (144.72)		



## **Futures Price Trend**





## **Market Analysis**

ICE arabica coffee prices on Friday fell sharply as temperatures rose in Brazil's coffee-growing areas, and the frost threat abated. Frost earlier this week in some of Brazil's coffee-growing areas previously boosted coffee prices. ICE Sep Arabica coffee closed down 3.35 cents/lb or 2.14% at 153.05 cents/lb. Sep Robusta coffee closed up at \$6 or 0.35% at \$1,707 a tonne.

Diffe we satisfied	Ar. Plant. A	Ar.Chy.AB	Rob.Pmt.AB	Rob.Chy.AB
Differentials:	NY +25 to +30	NY -25 to -30	LIFFE +350 to +400	LIFFE +175 to +200

ICTA Auction Prices Rs/Kg as on 01.07.2021

Grade	MNEB	AA	PB	Α	AB	В	С	BBB
New Season 2020-2021								
Arabica Plantation	325.00	315.00	300.00	295.50		282.00	265.00	150.00
Arabica Cherry		218.00	176.00	215.50	186.00		155.00	130.00
	RKR	Α	PB	AA	AB	В	С	BBB
Robusta Parchment	158.00			160.00			134.00	120.00
Robusta Cherry			140.00	148.00	142.00			130.00

Raw Coffee Price (Karnataka) as on 02.07.2021 in Rs/50 Kg (New Crop)

Ar.Pmt		Ar.Chy	Rob.Pmt	Rob.Chy		
	11100 - 11250	4750 - 4800	5650 - 5700	3250 - 3300		

	Export update: From 1st January 2021 to 02nd July 2021 (in metric tonnes)								
	INDIAN COFFEE	Ar.Pmt	Ar.Chy	Rob.Pmt	Rob.Chy	Roasted seeds	R & G	Instant	Total
1	Provisional exports (Indian coffee)	27932	7871	14364	85124	25	112	12962	148390
2	Provisional exports corresponding period last year	21950	8044	17743	79568	27	100	6254	133686
3	Provisional re-exports	0	1	0	0	0	1	47779	47781
4	Provisional re-exports corresponding period last year	5	0	0	0	0	0	42914	42919
5	Total provisional exports (1+3)	27932	7872	14364	85124	25	114	60740	196171
6	Total provisional exports corresponding period last year (2+4)	21955	8044	17743	79568	27	100	49167	176605

Disclaimer: The Board neither guarantees the accuracy of the information nor accept any liability whatsoever for any direct or consequential loss arising from the use of this report