COFFEE BOARD: BENGALURU

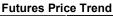
Daily Coffee Market Report Thursday, July 20, 2017

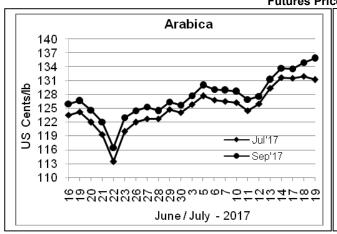
Daily Contro market Report Indicady, Cary 20, 2011									
Futures Prices 19.07.2017									
ICE (New	/ York)- Arabica- US	cents / lb	LIFFE(London) – Robusta -US \$ / tonne and cents / lb in brackets (10 MT contract)						
Month	Price	Prev. Price	Month	Price	Prev. Price				
July – 2017	131.20	131.90	July – 2017	2125 (96.39)	2142 (97.16)				
Sep – 2017 135.80 134.90		Sep – 2017	2110 (95.71)	2131 (96.66)					
Dec - 2017	139.35	138.45	Nov – 2017	2094 (94.98)	2110 (95.71)				

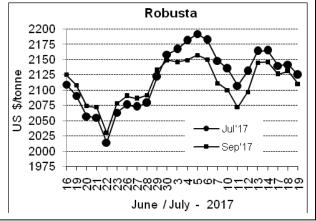
ICO Group Indicator price on 18.07.2017 and previous price in brackets

Other Mil	d Arabica	Robusta				
US Cents/lb Rs/kg		US C	ents/lb	Rs/kg		
152.41 (151.05)	216.12 (214.22)	105.02	(105.18)	148.92 (149.17)		

Exchange Rate Rs/ US \$						
64.32						







Market Analysis

ICE September arabica coffee futures settled up 0.9 cent, or 0.67 percent, at \$1.358 per lb, after rising to a 10-week high at \$1.3595. September robusta coffee futures settled down \$21, or 0.99 percent, at \$2,110 per tonne.

	Ar. Plant. A	Ar.Chy.AB	Rob.Pmt.AB	Rob.Chy.AB	
Differentials:	NY +15 to +18	NY -9 to -13	LIFFE +450 to +475	LIFFE +25 to +50	

ICTA Auction Prices Rs/Kg as on 22.06.2017

Grade	MNEB	AA	PB	Α	AB	В	С	BBB
Arabica Plantation								
Arabica Cherry		208.00		206.00	156.00		134.00	115.00
	RKR	Α	PB	AA	AB	В	С	BBB
Robusta Parchment	161.00		153.00				140.00	
Robusta Cherry								

Raw Coffee Price (Karnataka) as on 18.07.2017 in Rs/50 kg

Ar.Pmt	Ar.Chy	Rob.Pmt	Rob.Chy	
7600 - 7700	4050 - 4450	6250 - 6300	3300 - 3425	

Е	Export update: From 1st January 2017 to 19th July 2017 (in metric tonnes)									
	INDIAN COFFEE	Ar.Pmt	Ar.Chy	Rob.Pmt	Rob.Chy	Roasted seeds	R&G	Instant	Total	
1	Provisional exports (Indian coffee)	24714	8561	19196	107899	22	161	28398	188951	
2	Provisional exports corresponding period last year	30818	8185	18053	106378	24	123	13842	177424	
3	Provisional re-exports	0	14	40	0	0	0	30359	30413	
4	Provisional re-exports corresponding period last year	0	0	0	0	0	62	44105	44167	
5	Total provisional exports (1+3)	24714	8574	19235	107899	22	161	58758	219364	
6	Total provisional exports corresponding period last year (2+4)	30818	8185	18053	106378	24	185	57947	221591	

Disclaimer: The Board neither guarantees the accuracy of the information nor accept any liability whatsoever for any direct or consequential loss arising from the use of this report