
COFFEE BOARD: BENGALURU

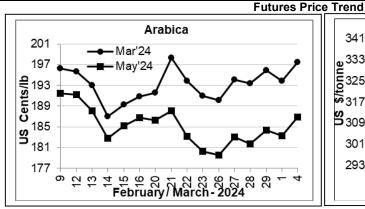
Daily Coffee Market Report Tuesday March 05, 2024

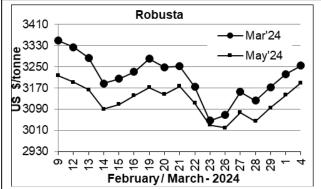
Dany Conce market report raceady march co, 2024										
Futures Prices 04.03.2024										
ICE	(New York)- Arabica	LI	LIFFE(London) – Robusta Price							
Month US cents / lb		Rs/Kg	Month	US \$ / to cents / lb i	Rs/Kg					
Mar – 2024	197.40	360.82	Mar – 2024	3254	(147.60)	269.79				
May – 2024	186.90	341.63	May - 2024	3189	(144.65)	264.40				
July – 2024	184.50	337.24	July – 2024	3105	(140.84)	257.44				

ICO Group Indicator price on 01.03.2024 and previous price in brackets

Other Mile	d Arabica	Robusta			
US Cents/lb	Rs/Kg	US Cents/lb	Rs/Kg		
204.99 (205.52) 374.69 (375.48)		157.54 (150.40)	287.96 (274.78)		







Market Analysis

ICE Coffee prices on Monday posted moderate gains, with arabica climbing to a 2-week high and robusta rising to a 3-week high. ICE May arabica coffee on Monday closed up 3.60 or 1.96%. at 186.90 Cents/lb and ICE May robusta coffee closed up \$46 or 1.46% at \$ 3189/ton.

Differentials:	Ar. Plant. A	Ar.Chy.AB	Rob.Pmt.AB	Rob.Chy.AB	
	NY +10 to +12	NY -20 to - 25	LIFFE +700 to + 750	LIFFE +350 to +400	

ICTA Auction Prices Rs/Kg as on 29.02.2024

Grade (2023-24)	MNEB	AA	PB	Α	AB	В	С	BBB	AAA
Arabica Plantation		417.00	374.00	410.30		377.00		272.50	
Arabica Cherry	-								
	5175	_							
	RKR	_ A	PB	AA	AB	В	С	BBB	AAA
Robusta Parchment									
Robusta Cherry									

Raw Coffee Price (Karnataka) as on 04.03.2024 in Rs/50 Kg

Ar.Pmt	Ar.Chy	Rob.Pmt	Rob.Chy		
13900 - 14200	7850 - 8100	13300 - 13600	7500 - 7800		

	Export update: From 1 st January 2024 to 04 th March 2024 (in metric tonnes)								
	INDIAN COFFEE	Ar.Pmt	Ar.Chy	Rob.Pmt	Rob.Chy	Roasted seeds	R&G	Instant	Total
1	Provisional exports (Indian coffee)	6754	1790	3725	36253	11	68	12613	61213
2	Provisional exports corresponding period last year	8397	1474	3431	32825	9	83	8738	54958
3	Provisional re-exports	0	0	0	0	0	0	15350	15350
4	Provisional re-exports corresponding period last year	0	0	0	0	0	0	15071	15071
5	Total provisional exports (1+3)	6754	1790	3725	36253	11	68	27962	76562
6	Total provisional exports corresponding period last year (2+4)	8397	1474	3431	32825	9	83	23809	70028

Disclaimer: The Board neither guarantees the accuracy of the information nor accept any liability whatsoever for any direct or consequential loss arising from the use of this report.