
COFFEE BOARD: BENGALURU

Daily Coffee Market Report Tuesday February 23, 2021

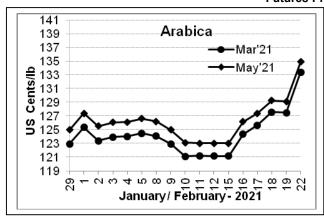
Futures Prices 22.02.2021								
ICE (New York)- Arabica	Price	LIFFE(London) – Robusta Price					
Month	US cents / Ib	Rs/Kg	Month	US \$ / tonne and cents / lb in brackets		Rs/Kg		
Mar - 2021	133.45	213.98	Mar – 2021	1391	(63.09)	101.17		
May - 2021	134.95	216.38	May - 2021	1416	(64.23)	102.99		
July - 2021	136.70	219.19	July – 2021	1431	(64.91)	104.08		

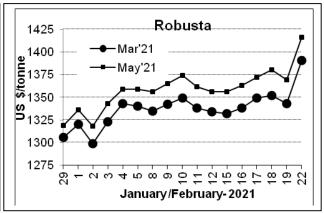
ICO Group Indicator price on 19.02.2021 and previous price in brackets

Other Mil	d Arabica	Robusta			
US Cents/lb Rs/Kg		US Cents/lb	Rs/ K g		
167.28 (166.30)	268.22 (266.65)	72.60 (73.06)	116.41 (117.15)		



Futures Price Trend





Market Analysis

ICE Coffee prices on Monday rallied sharply on concern about adverse weather in Brazil that may curb coffee yields.ICE March Arabica coffee closed up 5.80 cents/lb or 4.49% at 133.45 cents/lb. March Robusta coffee closed up at \$48 or 3.57% at \$1,391 a tonne.

Diffe	Ar. Plant. A	Ar.Chy.AB	Rob.Pmt.AB	Rob.Chy.AB
Differentials:	NY +37 to +40	NY -20 to -25	LIFFE +650 to +700	LIFFE +325 to +350

ICTA Auction Prices Rs/Kg as on 18.02.2021

the state of the s								
Grade	MNEB	AA	PB	Α	AB	В	С	BBB
New Season 2020-2021								
Arabica Plantation		283.00		262.00		228.50		
Arabica Cherry						0.00		
	RKR	Α	PB	AA	AB	В	С	BBB
Robusta Parchment								
Robusta Cherry								

Raw Coffee Price (Karnataka) as on 22.02.2021 in Rs/50 Kg (New Crop)

Ar.Pmt	Ar.Chy	Rob.Pmt	Rob.Chy	
9800 - 10100	3850 - 4000	5200 - 5400	2850 - 3000	

	Export update: From 1 st January 2021 to 22 nd February 2021 (in metric tonnes)								
	INDIAN COFFEE	Ar.Pmt	Ar.Chy	Rob.Pmt	Rob.Chy	Roasted seeds	R&G	Instant	Total
1	Provisional exports (Indian coffee)	7624	2416	1451	16248	12	31	7558	35339
2	Provisional exports corresponding period last year	5539	2460	1581	16526	13	16	1786	27921
3	Provisional re-exports	0	1	0	0	0	0	9412	9414
4	Provisional re-exports corresponding period last year	5	0	0	0	0	0	14722	14727
5	Total provisional exports (1+3)	7624	2417	1451	16248	12	31	16970	44753
6	Total provisional exports corresponding period last year (2+4)	5544	2460	1581	16526	13	16	16508	42649

Disclaimer: The Board neither guarantees the accuracy of the information nor accept any liability whatsoever for any direct or consequential loss arising from the use of this report