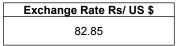
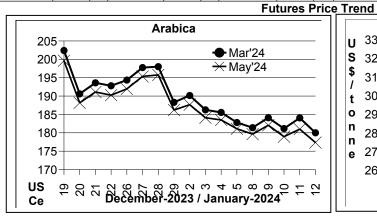
COFFEE BOARD: BENGALURU Daily Coffee Market Report Tuesday January 16, 2024

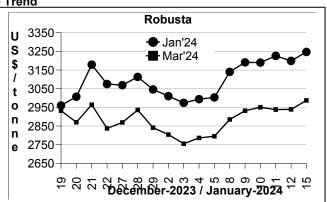
Futures Prices 15.01.2024									
ICE (New York)- Arabica F	LII	LIFFE(London) - Robusta Price						
Month	Month US cents / Ib		Month	Month US \$ / tonne and cents / lb in brackets		Rs/Kg			
Mar – 2024	Nar – 2024		Jan – 2024	3247	(147.28)	269.01			
May – 2024	Holiday		Mar – 2024	2987	(135.49)	247.47			
July – 2024			May - 2024	2862	(129.82)	237.12			

ICO Group Indicator price on 12.01.2024 and previous price in brackets

Other Mile	d Arabica	Robusta			
US Cents/lb	Rs/Kg	US Cents/lb	Rs/Kg		
202.73 (202.24)	370.29 (370.02)	144.74 (144.46)	264.37 (264.31)		







Market Analysis

ICE Arabica coffee futures market was closed on Monday 15th January 2024 on account of Martin Luther King Day US holiday. ICE Mar robusta coffee closed up \$48 at \$2987/ton.

Differentials:	Ar. Plant. A NY +10 to +12		A	,		Rob.Pmt.AB LIFFE +800 to + 850		Rob.Chy.AB LIFFE +450 to +500		
Differentials.			NY							
ICTA Auction Prices Rs/Kg as on 11.01.2024										
Grade	MNEB	AA	PB	Α	AB	В	С	BBB	AAA	
New Season 2023-2024	1									
Arabica Plantation		385.00		375.00		360.00		265.30		
Grade	MNEB	AA	РВ	Α	AB	В	С	BBB	AAA	
New Season 2022-2023	3									
Arabica Plantation	330.00		333.00				290.16	255.00		
Arabica Cherry										
	RKR	Α	PB	AA	AB	В	С	BBB	AAA	
Robusta Parchment										
Robusta Cherry		294.00	286.00	294.00	285.00		275.00	253.00		

Raw Coffee Price (Karnataka) as on 12.01.2024 in Rs/50 Kg (New Crop)

Ar.Pmt	Ar.Chy	Rob.Pmt	Rob.Chy		
13800 - 14000	7750 - 7900	11050 - 11250	6800 - 7050		

	Export update: From 1st January 2023 to 31st December 2023 (in metric tonnes)								
	INDIAN COFFEE	Ar.Pmt	Ar.Chy	Rob.Pmt	Rob.Chy	Roasted seeds	R&G	Instant	Total
1	Provisional exports (Indian coffee)	38091	8772	29147	157929	46	405	37029	271420
2	Provisional exports corresponding period last year	35388	8914	29741	190434	121	289	34512	299399
3	Provisional re-exports	6	0	0	0	0	0	105752	105758
4	Provisional re-exports corresponding period last year	0	0	0	0	0	0	99319	99319
5	Total provisional exports (1+3)	38097	8772	29147	157929	46	405	142781	377178
6	Total provisional exports corresponding period last year (2+4)	35388	8914	29741	190434	121	289	133831	398718

Disclaimer: The Board neither guarantees the accuracy of the information nor accept any liability whatsoever for any direct or consequential loss arising from the use of this report.