## **COFFEE BOARD: BENGALURU**

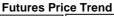
Daily Coffee Market Report Friday, April 07, 2017

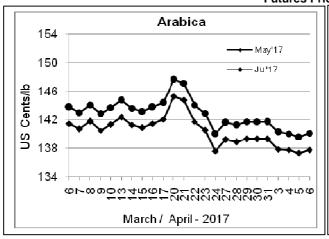
Futures Prices 06.04.2017									
ICE (Ne	w York)- Arabica- US (	cents / lb	LIFFE(London) – Robusta -US \$ / tonne and cents / lb in brackets (10 MT contract)						
Month	Month Price P		Month	Price	Prev. Price				
May - 2017	137.75	137.30	May - 2017	2143 (97.20)	2153 (97.66)				
July – 2017	140.10	139.60	July – 2017	2169 (98.38)	2179 (98.84)				
Sep – 2017	142.45	141.90	Sep – 2017	2176 (98.70)	2188 (99.25)				

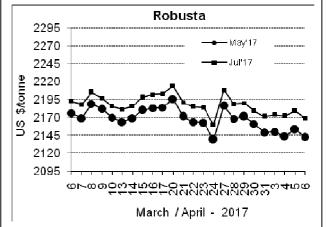
ICO Group Indicator price on 05.04.2017 and previous price in brackets

Other Mil	d Arabica	Robusta			
US Cents/lb Rs/kg		US Cents/lb	Rs/kg		
157.02 (157.37)	224.94 (225.65)	106.92 (106.55)	153.17 (152.78)		

Exchange Rate Rs/ US \$					
64.98					







## **Market Analysis**

ICE May arabica coffee futures closed up 0.45 cent, or 0.33 percent, at \$1.3775 per lb. May robusta coffee futures finished down \$10, or 0.46 percent, at \$2,143 per tonne. Robusta coffee bean exports from Indonesia's main growing area of Lampung rose 28 percent in March from the same month a year earlier.

	Ar. Plant. A		Ar.Chy.AB		Rob.Pı	nt.AB	Rob.Chy.AB		
Differentials:	NY +12 to +15		NY -25 to -28		LIFFE +525 to +550		LIFFE +65 to +85		
ICTA Auction Prices Rs/Kg as on 23.03.2017									
Grade	MNEB	AA	PB	Α	AB	В	С	BBB	
Arabica Plantation				225.00		205.00			
Arabica Cherry									
	RKR	Α	PB	AA	AB	В	С	BBB	
Robusta Parchment									
Robusta Cherry									

Raw Coffee Price (Karnataka) as on 06.04.2017 in Rs/50 kg

Ar.Pmt	Ar.Chy	Rob.Pmt	Rob.Chy		
8450 <b>-</b> 8600	4200 - 4450	6700 - 6900	3425 - 3625		

Е	Export update: From 1 <sup>st</sup> January 2017 to 31 <sup>st</sup> March 2017 (in metric tonnes)									
	INDIAN COFFEE	Ar.Pmt	Ar.Chy	Rob.Pmt	Rob.Chy	Roasted seeds	R & G	Instant	Total	
1	Provisional exports (Indian coffee)	11356	4790	5724	42113	13	71	9960	74027	
2	Provisional exports corresponding period last year	15542	3648	6264	43078	14	52	5466	74064	
3	Provisional re-exports	0	14	40	0	0	0	20278	20331	
4	Provisional re-exports corresponding period last year	0	0	0	0	0	5	20779	20784	
5	Total provisional exports (1+3)	11356	4804	5763	42113	13	71	30238	94358	
6	Total provisional exports corresponding period last year (2+4)	15542	3648	6264	43078	14	57	26245	94848	

Disclaimer: The Board neither guarantees the accuracy of the information nor accept any liability whatsoever for any direct or consequential loss arising from the use of this report