
COFFEE BOARD: BENGALURU

Daily Coffee Market Report Tuesday July 06, 2021

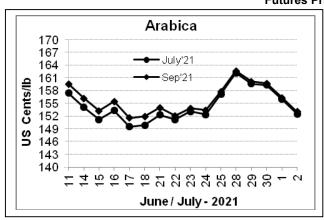
Futures Prices 05.07.2021								
ICE (I	New York)- Arabica	Price	LIFFE(London) – Robusta Price					
Month	US cents / Ib	Rs/ K g	Month	US \$ / tonne and cents / lb in brackets		Rs/Kg		
July – 2021			July – 2021	1705	(77.34)	126.75		
Sep – 2021	Holiday		Sep – 2021	1687	(76.52)	125.41		
Dec – 2021			Nov – 2021	1683	(76.34)	125.11		

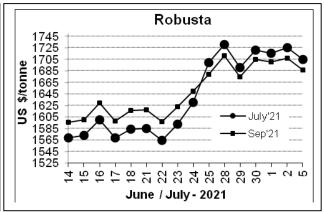
ICO Group Indicator price on 02.07.2021 and previous price in brackets

Other Mil	d Arabica	Robusta			
US Cents/Ib Rs/Kg		US Cents/lb	Rs/ K g		
189.12 (191.66)	309.95 (314.41)	88.28 (87.42)	144.68 (143.41)		



Futures Price Trend





Market Analysis

ICE arabica coffee market was on closed on Monday 05th July 2021 on account of Independence Day (observed). Sep Robusta coffee closed down at \$20 at \$1,687 a tonne.

Differentials.	Ar. Plant. A	Ar.Chy.AB	Rob.Pmt.AB	Rob.Chy.AB
Differentials:	NY +25 to +30	NY -25 to -30	LIFFE +350 to +400	LIFFE +175 to +200

ICTA Auction Prices Rs/Kg as on 01.07.2021

Grade	MNEB	AA	PB	Α	AB	В	С	BBB
New Season 2020-2021								
Arabica Plantation	325.00	315.00	300.00	295.50		282.00	265.00	150.00
Arabica Cherry		218.00	176.00	215.50	186.00		155.00	130.00
	RKR	Α	PB	AA	AB	В	С	BBB
Robusta Parchment	158.00			160.00			134.00	120.00
Robusta Cherry			140.00	148.00	142.00			130.00

Raw Coffee Price (Karnataka) as on 05.07.2021 in Rs/50 Kg (New Crop)

Ar.Pmt	Ar.Chy	Rob.Pmt	Rob.Chy
10750 - 11200	4300 - 4600	5400 - 5700	3200 - 3300

	Export update: From 1 st January 2021 to 05 th July 2021 (in metric tonnes)								
	INDIAN COFFEE	Ar.Pmt	Ar.Chy	Rob.Pmt	Rob.Chy	Roasted seeds	R&G	Instant	Total
1	Provisional exports (Indian coffee)	28179	7912	14690	85715	25	115	12990	149625
2	Provisional exports corresponding period last year	22076	8058	17885	80695	27	100	6277	135118
3	Provisional re-exports	0	1	0	0	0	1	47915	47917
4	Provisional re-exports corresponding period last year	5	0	0	0	0	0	43068	43073
5	Total provisional exports (1+3)	28179	7913	14690	85716	25	116	60904	197542
6	Total provisional exports corresponding period last year (2+4)	22081	8058	17885	80695	27	100	49345	178191

Disclaimer: The Board neither guarantees the accuracy of the information nor accept any liability whatsoever for any direct or consequential loss arising from the use of this report