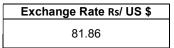
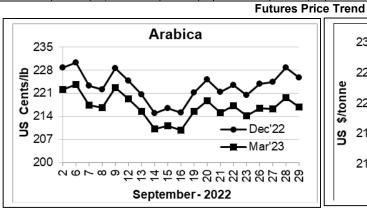
COFFEE BOARD: BENGALURU Daily Coffee Market Report Friday September 30, 2022

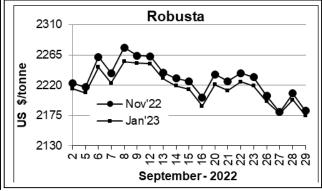
Bully Collect Market Report Friday Coptombor Co, 2022									
Futures Prices 29.09.2022									
ICE (New York)- Arabica	Price	LI	LIFFE(London) – Robusta Price					
Month	Month US cents / lb Rs/Kg		Month	US \$ / to cents / lb i	Rs/Kg				
Dec - 2022	225.70	407.32	Nov – 2022	2182	(98.97)	178.62			
Mar – 2023	216.85	391.35	Jan – 2023	2175	(98.66)	178.05			
May – 2023	211.55	381.78	Mar – 2023	2151	(97.57)	176.08			

ICO Group Indicator price on 28.09.2022 and previous price in brackets

Other Mil	d Arabica	Robusta				
US Cents/lb	Rs/Kg	US Cents/lb	Rs/Kg			
266.28 (263.72)	480.56 (476.17)	109.21 (109.05)	197.09 (196.90)			







Market Analysis

ICE Coffee prices Thursday posted moderate losses. Weakness in the Brazilian real weighed on coffee prices after the real Thursday tumbled to a 2-month low against the dollar. ICE December arabica coffee closed down 3.00 cents/lb or 1.31% at 225.70 cents/lb. ICE November Robusta coffee closed down \$26 or 1.18% at 2182 at ton.

Differentials:	Ar. Plant. A	Ar.Chy.AB	Rob.Pmt.AB	Rob.Chy.AB				
	NY +20 to +25	NY 0 to +5	LIFFE +1050 to +1100	LIFFE +250 to +275				
ICTA Auction Prices Rs/Kg as on 29.09.2022								

10 1A Addition 1 flocs harting do on 20.00.2022									
Grade	MNEB	AA	PB	Α	AB	В	С	BBB	AAA
New Season 2021-2022									
Arabica Plantation						418.00	360.00	252.00	
Arabica Cherry									
	RKR	Α	PB	AA	AB	В	С	BBB	AAA
Robusta Parchment			250.00						
Robusta Cherry			193.00		197.00		192.00		

Raw Coffee Price (Karnataka) as on 29.09.2022 in Rs/50 Kg (New Crop)

Ar.Pmt	Ar.Chy	Rob.Pmt	Rob.Chy	
15900 - 16300	9100 - 9400	9750 - 10000	4700 - 5000	

	Export update: From 1st January 2022 to 29th September 2022 (in metric tonnes)								
	INDIAN COFFEE	Ar.Pmt	Ar.Chy	Rob.Pmt	Rob.Chy	Roasted seeds	R&G	Instant	Total
1	Provisional exports (Indian coffee)	30686	6932	26505	159817	89	218	26532	250779
2	Provisional exports corresponding period last year	34750	9469	22595	134037	52	192	20571	221666
3	Provisional re-exports	0	0	0	0	0	0	72349	72349
4	Provisional re-exports corresponding period last year	0	0	0	0	0	1	68191	68193
5	Total provisional exports (1+3)	30686	6932	26505	159817	89	218	98881	323128
6	Total provisional exports corresponding period last year (2+4)	34750	9469	22595	134037	52	194	88762	289859

Disclaimer: The Board neither guarantees the accuracy of the information nor accept any liability whatsoever for any direct or consequential loss arising from the use of this report